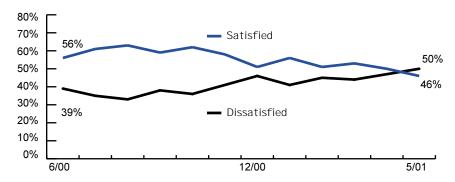
Polity Watch

Slippage

Question: In general, are you satisfied or dissatisfied with the way things are going in the United States at this time?

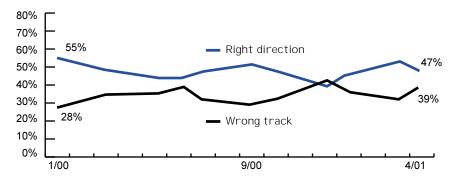


2001			
May 14	46%	November 15	58%
April 8	50	October 9	62
March 7	53	September 5	59
February 4	51	August 19	63
January 14	56	July 16	61
2000		June 25	56
December 4	51		
Highest recorded* (2/99)	71%	Lowest recorded* (6/92)	14%

*Since 1990

Source: Surveys by the Gallup Organization, latest that of May 10-14, 2001.

Question: All in all, do you think that things in the nation are generally headed in the right direction, or do you feel that things are off on the wrong track?



Right Direction

TOGIN Direction					
47%	September 10 ¹	51%			
52	July 281	48			
45	June 18 ¹	44			
	May 1 ¹	44			
39	March 51	49			
48	January 26	55			
65%	Lowest recorded* (7/92) ¹	14%			
	52 45 39 48	52 July 28 ¹ 45 June 18 ¹ May 1 ¹ 39 March 5 ¹ 48 January 26 65% Lowest recorded*			

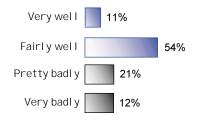
*Since 1990

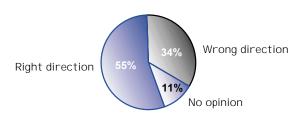
¹Responses of registered voters.

Source: Surveys by NBC News/Wall Street Journal, latest that of April 21-23, 2001.

Question: How well do you think things are going in the country these days?

Question: Do you think the policies being proposed by George W. Bush will move the country in the right direction or the wrong direction?





Source: Survey by Harris Interactive for *Time*/CNN, May 23-24, 2001.

Source: Survey by Gallup/CNN/USA Today, April 20-22, 2001.